



IBM Flex System p24L, p260 and p460 Compute Nodes

IBM Redbooks Product Guide

The IBM Flex System™ p260 and p460 Compute Nodes are servers based on IBM® POWER® architecture technologies. These compute nodes run in IBM Flex System Enterprise Chassis units to provide a high-density, high-performance compute node environment, using advanced processing technology. The nodes support IBM AIX, IBM i, or Linux operating environments and are designed to run a wide variety of workloads. The p260 and p24L are standard compute nodes with two POWER7 or POWER7+ processors, and the p460 is a double-wide compute node with four POWER7 or POWER7+ processors.

Figure 1 shows the IBM Flex System p260 Compute Node.



Figure 1. The IBM Flex System p260 Compute Node

Did you know?

IBM Flex System is a new category of computing that integrates multiple server architectures, networking, storage, and system management capability into a single system that is easy to deploy and manage. IBM Flex System has full built-in virtualization support of servers, storage, and networking to speed provisioning and increase resiliency. In addition, it supports open industry standards, such as operating systems, networking and storage fabrics, virtualization, and system management protocols, to easily fit within existing and future data center environments. IBM Flex System is scalable and extendable with multi-generation upgrades to protect and maximize IT investments.

Key features

The IBM Flex System p24L, p260 and p460 Compute Nodes are high-performance POWER7-based servers optimized for virtualization, performance, and efficiency. This section describes the key features of the server.

Scalability and performance

The compute nodes offers numerous features to boost performance, improve scalability, and reduce costs:

- The IBM POWER7 and POWER7+ processors, which improve productivity by offering superior system performance with AltiVec floating point and integer SIMD instruction set acceleration.
- Integrated PowerVM technology, providing superior virtualization performance and flexibility.
- Choice of processors, including an 8-core POWER7+ processor operating at 4.1 GHz with 80 MB of L3 cache (10 MB per core).
- Up to four processors, 32 cores, and 128 threads to maximize the concurrent execution of applications.
- Three levels of integrated cache including 10 MB (POWER7+) or 4 MB (POWER7) of L3 cache per core.
- Up to 16 (p24L, p260) or 32 (p460) DDR3 ECC memory RDIMMs that provide a memory capacity of up to 256 GB (p260) or 512 GB (p460).
- Support for Active Memory Expansion, which allows the effective maximum memory capacity to be much larger than the true physical memory through innovative compression techniques.
- The use of solid-state drives (SSDs) instead of traditional spinning drives (HDDs), which can significantly improve I/O performance. An SSD can support up to 100 times more I/O operations per second (IOPS) than a typical HDD.
- Up to eight (p24L, p260) or 16 (p460) 10Gb Ethernet ports per compute node to maximize networking resources in a virtualized environment.
- Includes two (p24L, p260) or four (p460) P7IOC high-performance I/O bus controllers to maximize throughput and bandwidth.
- Support for high-bandwidth I/O adapters, up to two in each p24L or p260 Compute Node or up to four in each p460 Compute Node. Support for 10 Gb Ethernet, 8 Gb Fibre Channel, and QDR InfiniBand.

Availability and serviceability

The p24L, p260 and p460 provide many features to simplify serviceability and increase system uptime:

- ECC and chipkill provide error detection and recovery in the event of a non-correctable memory failure.
- Tool-less cover removal provides easy access to upgrades and serviceable parts, such as drives, memory, and adapter cards.
- A light path diagnostics panel and individual light path LEDs quickly lead the technician to failed (or failing) components. This simplifies servicing, speeds up problem resolution, and helps improve system availability.
- Predictive Failure Analysis (PFA) detects when system components (for example, processors, memory, and hard disk drives) operate outside of standard thresholds and generates proactive alerts in advance of possible failure, therefore increasing uptime.

- Available solid-state drive (SSDs) offer significantly better reliability than traditional mechanical HDDs for greater uptime.
- A built-in Integrated Flexible Service Processor (FSP) continuously monitors system parameters, triggers alerts, and performs recovering actions in case of failures to minimize downtime.
- There is a front panel USB port for upgrades and local servicing tasks.
- There is a three-year customer replaceable unit and onsite limited warranty, next business day 9x5. Optional service upgrades are available.

Manageability and security

Powerful systems management features simplify management of the p260 and p460:

- Includes an FSP to monitor server availability and to provide diagnostics.
- Integrates with the IBM Flex System[™] Manager for proactive systems management. It offers
 comprehensive systems management for the entire IBM Flex System platform that help to increase
 uptime, reduce costs, and improve productivity through advanced server management capabilities.

Energy efficiency

The compute nodes offer the following energy-efficiency features to save energy, reduce operational costs, increase energy availability, and contribute to the green environment:

- The component-sharing design of the IBM Flex System chassis provides ultimate power and cooling savings.
- Support for IBM EnergyScale to dynamically optimize processor performance versus power consumption and system workload.
- Active Energy Manager provides advanced power management features with actual real-time energy monitoring, reporting, and capping features.
- SSDs consume as much as 80% less power than traditional spinning 2.5-inch HDDs.
- The servers use hexagonal ventilation holes, a part of IBM Calibrated Vectored Cooling[™] technology. Hexagonal holes can be grouped more densely than round holes, providing more efficient airflow through the system.

Locations of key components and connectors

Figure 2 shows the front of the p260. The p24L is similar.




Figure 2. Front view of the IBM Flex System p260 Compute Node

Figure 3 shows the locations of key components inside the p260.

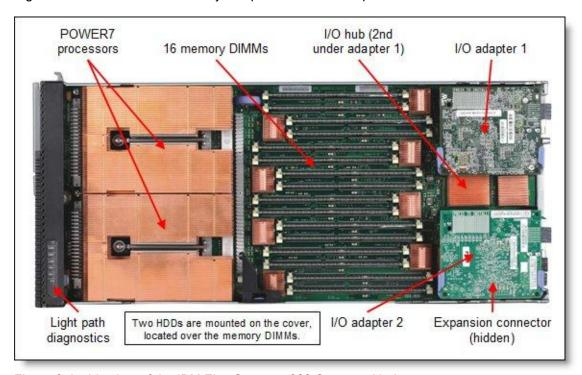


Figure 3. Inside view of the IBM Flex System p260 Compute Node

Figure 4 shows the front of the p460.




Figure 4. Front view of the IBM Flex System p460 Compute Node

Figure 5 shows the locations of key components inside the p460.




Figure 5. Inside view of the IBM Flex System p460 Compute Node

Standard specifications

The following table lists the standard specifications.

Table 1. Standard specifications (part 1)

Components	Specification					
Model numbers	IBM Flex System p24L Compute Node: 1457-7FL IBM Flex System p260 Compute Node: 7895-22X, 23A, and 23X IBM Flex System p460 Compute Node: 7895-42X and 43X.					
Form factor	p24L: Standard-width compute node. p260: Standard-width compute node. p460: Double-width compute node.					
Chassis support	IBM Flex System Enterprise Chassis.					
Processor	p24L: Two IBM POWER7 processors p260: Two IBM POWER7 (model 22X) or POWER7+ (models 23A and 23X) processors. p460: Four IBM POWER7 (model 42X) or POWER7+ (model 43X) processors.					
	POWER7 processors: Each processor is a single-chip module (SCM) that contains either eight cores (up to 3.55 GHz and 32 MB L3 cache) or four cores (3.3 GHz and 16 MB L3 cache). Each processor has 4 MB L3 cache per core. Integrated memory controller in each processor, each with four memory channels. Each memory channel operates at 6.4 Gbps. There is one GX++ I/O bus connection per processor. Supports SMT4 mode, which enables four instruction threads to run simultaneously per core. Uses 45 nm fabrication technology.					
	POWER7+ processors: Each processor is a single-chip module (SCM) that contains either eight cores (up to 4.1 GHz or 3.6 GHz and 80 MB L3 cache), four cores (4.0 GHz and 40 MB L3 cache) or two cores (4.0 GHz and 20 MB L3 cache). Each processor has 10 MB L3 cache per core. There is an integrated memory controller in each processor, each with four memory channels. Each memory channel operates at 6.4 Gbps. There is one GX++ I/O bus connection per processor. Supports SMT4 mode, which enables four instruction threads to run simultaneously per core. Uses 32 nm fabrication technology.					
Chipset	IBM P7IOC I/O hub.					
Memory	p24L: 16 DIMM sockets p260: 16 DIMM sockets. p460: 32 DIMM sockets. RDIMM DDR3 memory supported. Integrated memory controller in each processor, each with four memory channels. Supports Active Memory Expansion with AIX 6.1 or later. All DIMMs operate at 1066 MHz. Both LP (low profile) and VLP (very low profile) DIMMs supported, although only VLP DIMMs are supported if internal HDDs are configured. The use of 1.8-inch solid-state drives allows the use of LP and VLP DIMMs.					
Memory maximums	p24L: 512 GB using 16x 32 GB DIMMs. p260: 512 GB using 16x 32 GB DIMMs. p460: 1 TB using 32x 32 GB DIMMs.					
Memory protection	ECC, chipkill.					
Disk drive bays	Two 2.5-inch non-hot-swap drive bays supporting 2.5-inch SAS HDD or 1.8-inch SATA SSD drives. If LP DIMMs are installed, then only 1.8-inch SSDs are supported. If VLP DIMMs are installed, then both HDDs and SSDs are supported. An HDD and an SSD cannot be installed together.					
Maximum internal storage	1.8 TB using two 900 GB SAS HDD drives, or 354 GB using two 177 GB SSD drives.					

Table 1. Standard specifications (part 2)

Components	Specification			
RAID support	RAID support via the operating system.			
Network interfaces	None standard. Optional 1Gb or 10Gb Ethernet adapters.			
PCI Expansion slots	p24L: Two I/O connectors for adapters. PCIe 2.0 x16 interface. p260: Two I/O connectors for adapters. PCIe 2.0 x16 interface. p460: Four I/O connectors for adapters. PCIe 2.0 x16 interface.			
Ports	One external USB port.			
Systems management	FSP, Predictive Failure Analysis, light path diagnostics panel, automatic server restart, Serial over LAN support. IPMI compliant. Support for IBM Flex System Manager, IBM Systems Director, and Active Energy Manager.			
Security features	Power-on password, selectable boot sequence.			
Video	None. Remote management via Serial over LAN and IBM Flex System Manager.			
Limited warranty	3-year customer-replaceable unit and onsite limited warranty with 9x5/NBD.			
Operating systems supported	IBM AIX, IBM i, and Linux. See "Supported operating systems" for details.			
Service and support	Optional service upgrades are available through IBM ServicePacs®: 4-hour or 2-hour response time, 8-hour fix time, 1-year or 2-year warranty extension, remote technical support for IBM hardware and selected IBM and OEM software.			
Dimensions	p24L: Width: 215mm (8.5"), height 51mm (2.0"), depth 493mm (19.4"). p260: Width: 215mm (8.5"), height 51mm (2.0"), depth 493mm (19.4"). p460: Width: 437 mm (17.2"), height 51mm (2.0"), depth 493mm (19.4").			
Weight	p24L: Maximum configuration: 7.0 kg (15.4 lb). p260: Maximum configuration: 7.0 kg (15.4 lb). p460: Maximum configuration: 14.0 kg (30.6 lb).			

The compute nodes are shipped with the following items:

- Statement of Limited Warranty
- Important Notices
- Documentation CD that contains the *Installation and User's Guide*

Chassis support

The p24L, p260 and p460 are supported in the IBM Flex System Enterprise Chassis. Up to fourteen p24L or p260 compute nodes or up to seven x440 compute nodes (or a combination of all three) can be installed in the chassis in 10U of rack space. The actual number of compute nodes that can be installed in a chassis depends on these factors:

- The number of power supplies installed
- The capacity of the power supplies installed (2100 W or 2500 W)
- The power redundancy policy used (N+1 or N+N)

The following table provides guidelines about what number of compute nodes can be installed. For more guidance, use the Power Configurator, found at the following website: http://ibm.com/systems/bladecenter/resources/powerconfig.html

In the table:

- Green = No restriction to the number of compute nodes that are installable
- Yellow = Some bays must be left empty in the chassis

Table 3. Maximum number of x440 Compute Nodes installable based on power supplies installed and power redundancy policy used

	210	0 W power s	upplies insta	alled	2500 W power supplies installed			
Compute node	N+1, N=5 6 power supplies	N+1, N=4 5 power supplies	N+1, N=3 5 power supplies	N+N, N=3 6 power supplies	N+1, N=5 6 power supplies	N+1, N=4 5 power supplies	N+1, N=3 4 power supplies	N+N, N=3 6 power supplies
p24L	14	12	9	10	14	14	12	13
p260	14	12	9	10	14	14	12	13
p460	7	6	4	5	7	7	6	6

IBM PureFlex System

IBM PureFlex™ System consists of pre-defined, pre-configured components to simplify client purchasing and provide the total IBM Flex System integrated value proposition.

The IBM Flex System p24L, p260 and p460 Compute Nodes can be ordered as part of an PureFlex System solution. There are two PureFlex System offerings available:

- IBM PureFlex System Single-chassis for smaller installations (Feature #EFD1)
- IBM PureFlex System Multi-chassis for database or transactional systems (Feature #EFD3)

A PureFlex System solution consists of these:

- An IBM Flex System Compute Node, either the p260, p460, or x240
- An IBM Flex System Enterprise Chassis (7893-92X)
- An IBM Flex System Manager (7955-01M)
- An IBM Storwize V7000 Disk System (2076-124)
- Two IBM System Network 1455 Rack Switches G8264R Model 64C (with PureFlex System Enterprise only, with the p460)
- Two IBM 2498 SAN24B-4 Express Model B24 (with PureFlex System Enterprise only, with the p460)
- An IBM 42U rack (7953-94X)

Notes:

- The p260 and p24L cannot be used in an initial PureFlex System Multi-chassis configuration.
- The IBM Flex System p460 cannot be used in an initial PureFlex System Single-chassis configuration.
- An initial PureFlex System Multi-chassis requires at least two compute nodes.

Additional compute nodes, chassis, and IBM 42U racks can be ordered after the basic requirements for the PureFlex System solution are met. These additional orders will be indicated by feature number EFD4 (Expansion Option) or EFD5 (Custom Expansion).

Processor features

The compute nodes support the processor features listed in the following table. The selected feature code includes two or four processors, as indicated.

Table 2. Processor features

Feature code	Processor description					
IBM Flex Syster	IBM Flex System p260 Compute Node - model 7895-23X					
EPRD	8-core 4.0 GHz POWER7+ Processor Module (two 4-core processors)					
EPRB	16-core 3.6 GHz POWER7+ Processor Module (two 8-core processors)					
EPRA	16-core 4.1 GHz POWER7+ Processor Module (two 8-core processors)					
IBM Flex Syster	n p260 Compute Node - model 7895-23A					
EPRC	4-core 4.0 GHz POWER7+ Processor Module (two 2-core processors)					
IBM Flex Syster	n p260 Compute Node - model 7895-22X					
EPR1	8-core 3.3 GHz POWER7 Processor Module (two 4-core processors)					
EPR3	16-core 3.2 GHz POWER7 Processor Module (two 8-core processors)					
EPR5	16-core 3.55 GHz POWER7 Processor Module (two 8-core processors)					
IBM Flex Syster	n p460 Compute Node - model 7895-42X					
EPR2	16-core 3.3 GHz POWER7 Processor Module (four 4-core processors)					
EPR4	32-core 3.2 GHz POWER7 Processor Module (four 8-core processors)					
EPR6	32-core 3.55 GHz POWER7 Processor Module (four 8-core processors)					
IBM Flex Syster	n p460 Compute Node - model 7895-43X					
EPRK	16-core 4.0 GHz POWER7+ Processor Module (four 4-core processors)					
EPRH	32-core 3.6 GHz POWER7+ Processor Module (four 8-core processors)					
EPRJ	32-core 4.1 GHz POWER7+ Processor Module (four 8-core processors)					
IBM Flex System p24L Compute Node - model 1457-7FL						
EPR7	12-core 3.72 GHz POWER7 Processor Module (two 6-core processors)					
EPR8	16-core 3.2 GHz POWER7 Processor Module (two 8-core processors)					
EPR9	16-core 3.55 GHz POWER7 Processor Module (two 8-core processors)					

Memory features

IBM DDR3 memory is compatibility tested and tuned for optimal performance and throughput. IBM memory specifications are integrated into the light path diagnostics for immediate system performance feedback and optimum system uptime. From a service and support standpoint, IBM memory automatically assumes the IBM system warranty, and IBM provides service and support worldwide.

The compute nodes support low profile (LP) or very low profile (VLP) DDR3 memory RDIMMs. If LP memory is used, 2.5-inch HDDs are not supported in the system due to physical space restrictions. However, 1.8-inch SSDs are still supported. If VLP memory is used, either 2.5-inch HDDs or 1.8-inch SSDs are supported.

The p260 and p24L supports up to 16 DIMMs. The p460 supports up to 32 DIMMs. Each processor has four memory channels, and there are two DIMMs per channel. All supported DIMMs operate at 1066 MHz.

The following table lists memory features available for the compute nodes. DIMMs are ordered and can be installed two at a time, but to maximize memory performance, install them in sets of eight (one for each of the memory channels).

Table 3. Memory features

Feature code	Description	Form factor*	p24L 7FL	p260 22X	p260 23A	p260 23X	p460 42X	p460 43X	p270 24X
EM04*	2x 2 GB DDR3 RDIMM 1066 MHz	LP	Yes	Yes	No	No	Yes	No	No
8196	2x 4 GB DDR3 RDIMM 1066 MHz	VLP	Yes						
8199	2x 8 GB DDR3 RDIMM 1066 MHz	VLP	Yes	Yes	No	No	Yes	No	No
EEMD	2x 8 GB DDR3 RDIMM 1066 MHz	VLP	Yes						
8145*	2x 16 GB DDR3 RDIMM 1066 MHz	LP	Yes	Yes	No	No	Yes	No	No
EEME*	2x 16 GB DDR3 RDIMM 1066 MHz	LP	Yes						
EEMF*	2x 32 GB DDR3 RDIMM 1066 MHz	LP	Yes						

^{*} If 2.5-inch HDDs are installed, low-profile DIMM features cannot be used - EM04, 8145, EEME and EEMF cannot be used.

Internal disk storage options

The compute nodes have two non-hot-swap drive bays attached to the cover of the system. Either two 2.5-inch SAS HDDs or two 1.8-inch SATA SSDs can be installed. If 2.5-inch HDDs are installed, then LP memory DIMMs are not supported, only VLP DIMMs. The use of 1.8-inch SSDs does not limit the memory DIMMs used. SSDs and HDDs cannot be mixed.

The following table lists the supported drive options.

Table 4. 2.5-inch drive options for internal disk storage

Feature code	Description Maximum supported						
2.5-inch SAS hard	2.5-inch SAS hard disk drives (HDDs)						
8274	300 GB 10K RPM non-hot-swap 6 Gbps SAS	2					
8276	600 GB 10K RPM non-hot-swap 6 Gbps SAS	2					
8311	900 GB 10K RPM non-hot-swap 6 Gbps SAS	2					
1.8-inch SATA solid-state drives (SSDs)							
8207	177 GB SATA non-hot-swap SSD	2					

The choice of drive also determines what cover is used for the compute node, because the drives are attached to the cover. The following table lists the options.

Table 5. Compute node cover options

Feature code	Description
IBM Flex System p24L and	I p260 Compute Nodes
7069	Top cover with HDD connectors
7068	Top cover with SSD connectors
7067	Top cover for no drives
IBM Flex System p460 Cor	mpute Node
7066	Top cover with HDD connectors
7065	Top cover with SSD connectors
7005	Top cover for no drives

Internal tape drives

The server does not support an internal tape drive. However, it can be attached to external tape drives using Fibre Channel connectivity.

Optical drives

The server does not support an internal optical drive option. However, you can connect an external USB optical drive, such as IBM and Lenovo part number 73P4515 or 73P4516.

I/O architecture

The p24L and p260 have two I/O expansion connectors for attaching I/O adapter cards, and the p460 has four I/O expansion connectors. All I/O adapters are the same shape and can be used in any location.

The following figures show the location of the I/O adapters in the p24L, p260 and p460.




Figure 6. Location of the I/O adapter slots in the IBM Flex System p24L and p260 Compute Nodes



Figure 7. Location of the I/O adapter slots in the IBM Flex System p460 Compute Node

All I/O adapters are the same shape and can be used in any available slot.. A compatible switch or

pass-through module must be installed in the corresponding I/O bays in the chassis, as indicated in the following table. Installing two switches means that all ports of the adapter are enabled, which improves performance and network availability.

Table 5. Adapter to I/O bay correspondence

I/O adapter slot in the server	Port on the adapter*	Corresponding I/O module bay in the chassis				
		Bay 1	Bay 2	Bay 3	Bay 4	
	Port 1	Yes	No	No	No	
	Port 2	No	Yes	No	No	
	Port 3 (for 4- and 8-port cards)	Yes	No	No	No	
Slot 1	Port 4 (for 4- and 8-port cards)	No	Yes	No	No	
3101 1	Port 5 (for 8-port cards)	Yes	No	No	No	
	Port 6 (for 8-port cards)	No	Yes	No	No	
	Port 7 (for 8-port cards)**	Yes	No	No	No	
	Port 8 (for 8-port cards)**	No	Yes	No	No	
	Port 1	No	No	Yes	No	
	Port 2	No	No	No	Yes	
	Port 3 (for 4- and 8-port cards)	No	No	Yes	No	
Slot 2	Port 4 (for 4- and 8-port cards)	No	No	No	Yes	
5101 2	Port 5 (for 8-port cards)	No	No	Yes	No	
	Port 6 (for 8-port cards)	No	No	No	Yes	
	Port 7 (for 8-port cards)**	No	No	Yes	No	
	Port 8 (for 8-port cards)**	No	No	No	Yes	
	Port 1	Yes	No	No	No	
	Port 2	No	Yes	No	No	
	Port 3 (for 4- and 8-port cards)	Yes	No	No	No	
Slot 3	Port 4 (for 4- and 8-port cards)	No	Yes	No	No	
(p460 Compute Node only)	Port 5 (for 8-port cards)	Yes	No	No	No	
	Port 6 (for 8-port cards)	No	Yes	No	No	
	Port 7 (for 8-port cards)**	Yes	No	No	No	
	Port 8 (for 8-port cards)**	No	Yes	No	No	
	Port 1	No	No	Yes	No	
	Port 2	No	No	No	Yes	
	Port 3 (for 4- and 8-port cards)	No	No	Yes	No	
Slot 4	Port 4 (for 4- and 8-port cards)	No	No	No	Yes	
(p460 Compute Node only)	Port 5 (for 8-port cards)	No	No	Yes	No	
	Port 6 (for 8-port cards)	No	No	No	Yes	
	Port 7 (for 8-port cards)**	No	No	Yes	No	
	Port 8 (for 8-port cards)**	No	No	No	Yes	

^{*} The use of adapter ports 3, 4, 5, and 6 require upgrades to the switches as described in Table 4. The EN4091 Pass-thru only supports ports 1 and 2 (and only when two Pass-thru modules are installed).

^{**} Adapter ports 7 and 8 are reserved for future use. The chassis supports all eight ports but there are currently no switches available that connect to these ports.

The following figure shows the location of the switch bays in the IBM Flex System Enterprise Chassis.




Figure 8. Location of the switch bays in the IBM Flex System Enterprise Chassis

The following figure shows how two-port adapters are connected to switches installed in the chassis.

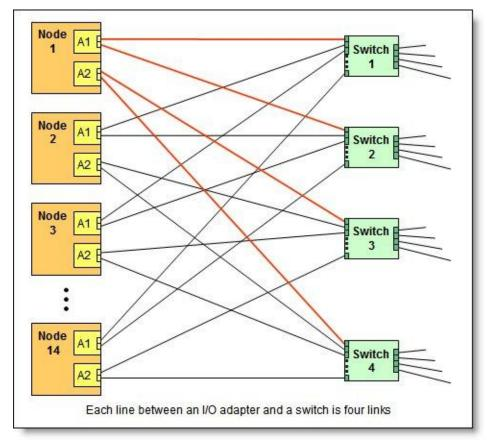


Figure 9. Logical layout of the interconnects between I/O adapters and I/O modules

Network adapters

The compute nodes do not have any networking integrated on the system, allowing flexibility. The following table lists the supported network adapters and which slots each is supported in.

Table 7. Network adapters

Feature code	Description	Slot 1	Slot 2	Slot 3 (p460)	Slot 4 (p460)				
10 Gb Ethernet	I0 Gb Ethernet								
EC24	IBM Flex System CN4058 8-port 10Gb Converged Adapter	Yes	Yes	Yes	Yes				
EC26	IBM Flex System EN4132 2-port 10Gb RoCE Adapter	No	Yes	Yes	Yes				
1762	IBM Flex System EN4054 4-port 10Gb Ethernet Adapter	Yes	Yes	Yes	Yes				
1 Gb Ethernet	1 Gb Ethernet								
1763	IBM Flex System EN2024 4-port 1Gb Ethernet Adapter	Yes	Yes	Yes	Yes				
InfiniBand									
1761	IBM Flex System IB6132 2-port QDR InfiniBand Adapter	No	Yes	No	Yes				

When adapters are installed in slots, ensure that compatible switches are installed in the corresponding bays of the chassis:

- IBM Flex System Fabric CN4093 10Gb Converged Scalable Switch (#ESW2)
- IBM Flex System Fabric EN4093R 10Gb Scalable Switch (#ESW7)
- IBM Flex System Fabric EN4093 10Gb Scalable Switch (#3593)
- IBM Flex System Fabric SI4093 System Interconnect Module (#ESWA)
- IBM Flex System EN4091 10Gb Ethernet Pass-thru (#3700)
- IBM Flex System EN2092 1Gb Ethernet Scalable Switch (#3598)

Storage host bus adapters

Table 8 lists storage HBAs supported by the compute nodes.

Table 8. Storage adapters

Part number	Description	Slot 1	Slot 2	Slot 3 (p460)	Slot 4 (p460)	
Fibre Chan	Fibre Channel					
1764	IBM Flex System FC3172 2-port 8Gb FC Adapter	No	Yes	No	Yes	
EC23	IBM Flex System FC5052 2-port 16Gb FC Adapter	No	Yes	No	Yes	
EC2E	IBM Flex System FC5054 4-port 16Gb FC Adapter	No	Yes	No	Yes	

Power supplies

Server power is derived from the power supplies installed in the chassis. There are no server options regarding power supplies.

Integrated virtualization

The compute nodes support PowerVM virtualization capabilities for AIX, IBM i, and Linux environments. PowerVM contains the following features:

- Support for the following number of maximum virtual servers (or logical partitions, LPARs):
 - p24L: Up to 160 virtual servers
 - p260: Up to 160 virtual servers
 - p460: Up to 320 virtual servers
- Role-based access control (RBAC)

RBAC brings an added level of security and flexibility to the administration of the Virtual I/O Server (VIOS), a part of PowerVM. With RBAC, you can create a set of authorizations for the user management commands. You can assign these authorizations to a role named UserManagement, and this role can be given to any other user. So one user with this role can manage the users on the system, but will not have any further access. With RBAC, the VIOS has the capability of splitting management functions that presently can be done only by the padmin user, providing better security by giving only the necessary access to users, and easy management and auditing of system functions.

Suspend/resume

Using suspend/resume, you can provide long-term suspension (greater than five to ten seconds) of partitions, saving partition state (that is, memory, NVRAM, and VSP state) on persistent storage. This makes server resources available that were in use by that partition, restoring partition state to server resources, and resuming operation of that partition and its applications, either on the same server or on another server.

Shared storage pools

VIOS allows the creation of storage pools that can be accessed by VIOS partitions that are deployed across multiple Power Systems servers. Therefore, an assigned allocation of storage capacity can be efficiently managed and shared. Up to four systems can participate in a Shared Storage Pool configuration. This can improve efficiency, agility, scalability, flexibility, and availability.

The Storage Mobility feature allows data to be moved to new storage devices within Shared Storage Pools, while the virtual servers remain completely active and available. The VM Storage Snapshots/Rollback feature allows multiple point-in-time snapshots of individual virtual server storage, and these copies can be used to quickly roll back a virtual server to a particular snapshot image. The VM Storage Snapshots/Rollback functionality can be used to capture a VM image for cloning purposes or before applying maintenance.

Thin provisioning

VIOS supports highly efficient storage provisioning, whereby virtualized workloads in VMs can have storage resources from a shared storage pool dynamically added or released, as required.

VIOS grouping

Multiple VIOS partitions can utilize a common shared storage pool to more efficiently utilize limited storage resources and simplify the management and integration of storage subsystems.

Network node balancing for redundant Shared Ethernet Adapters (SEAs)

This is a useful function when multiple VLANs are being supported in a dual VIOS environment. The implementation is based on a more granular treatment of trunking, where there are different trunks defined for the SEAs on each VIOS. Each trunk serves different VLANs, and each VIOS can be the primary for a different trunk. This occurs with just one SEA definition on each VIOS.

Light path diagnostics

For quick problem determination when located physically at the server, the compute nodes offers a three-step guided path:

- 1. The fault LED on the front panel
- 2. The light path diagnostics panel, shown in the following figure
- 3. LEDs next to key components on the system board

The light path diagnostics panel is visible when you remove the server from the chassis. The panel is located on the top right-hand side of the compute node, as shown in the following figure.




Figure 10. Location of light path diagnostics panel

To illuminate the light path diagnostics LEDs, power off the compute node, slide it out of the chassis, and press the power button. The power button doubles as the light path diagnostics remind button when the server is removed from the chassis.

The meanings of the LEDs in the light path diagnostics panel are listed in the following table.

Table 9. Light path diagnostic panel LEDs

LED	Meaning
LP	The light path diagnostics panel is operational.
S BRD	A system board error is detected.
MGMT	There is an error with the FSP.
D BRD	There is a fault with the disk drive board.
DRV 1	There is a drive 1 fault.
DRV 2	There is a drive 2 fault.
ETE	A fault has been detected with the expansion unit (p260 only).

If problems occur, the light path diagnostics LEDs assist in identifying the subsystem involved. To illuminate the LEDs with the compute node removed, press the power button on the front panel. This temporarily illuminates the LEDs of the troubled subsystem to direct troubleshooting efforts towards a resolution.

Typically, an administrator has already obtained this information from the IBM Flex System Manager or Chassis Management Module before removing the node, but having the LEDs helps with repairs and troubleshooting if onsite assistance is needed.

Supported operating systems

The p460 and p260 model 22X support the following operating systems:

- AIX V7.1 with the 7100-01 Technology Level with Service Pack 3 with APAR IV14284
- AIX V7.1 with the 7100-01 Technology Level with Service Pack 4, or later
- AIX V7.1 with the 7100-00 Technology Level with Service Pack 6, or later
- AIX V6.1 with the 6100-07 Technology Level, with Service Pack 3 with APAR IV14283
- AIX V6.1 with the 6100-07 Technology Level, with Service Pack 4, or later
- AIX V6.1 with the 6100-06 Technology Level with Service Pack 8, or later
- AIX V5.3 with the 5300-12 Technology Level with Service Pack 6, or later (AIX 5L V5.3 Service Extension is required)
- IBM i 6.1 with i 6.1.1 machine code, or later; Requires VIOS
- IBM i 7.1 TR4, or later; Requires VIOS
- VIOS 2.2.1.4, or later
- SUSE Linux Enterprise Server 11 Service Pack (SP) 2 for POWER
- Red Hat Enterprise Linux 5.7, for POWER, or later
- Red Hat Enterprise Linux 6.2, for POWER, or later

The p24L supports the following operating systems:

- Virtual I/O Server 2.2.1.4 or later
- SUSE Linux Enterprise Server 11 SP 2 for POWER
- Red Hat Enterprise Linux 5.7 for POWER
- Red Hat Enterprise Linux 6.2 for POWER

The p260 model 23X supports the following operating systems:

- IBM i 6.1 with i 6.1.1 machine code, or later; Requires VIOS
- IBM i 7.1 TR5, or later; Requires VIOS
- VIOS 2.2.2.1 or later
- VIOS 2.2.1.5 or later
- AIX V7.1 with the 7100-02 Technology Level or later
- AIX V7.1 with the 7100-01 Technology Level with Service Pack 7 or later
- AIX V6.1 with the 6100-08 Technology Level or later
- AIX V6.1 with the 6100-07 Technology Level, with Service Pack 7, or later
- AIX V6.1 with the 6100-06 Technology Level with Service Pack 11, or later
- AIX V5.3 with the 5300-12 Technology Level with Service Pack 7, or later (AIX 5L V5.3 Service Extension is required)
- SUSE Linux Enterprise Server 11 Service Pack (SP) 2 for POWER
- Red Hat Enterprise Linux 5.7 for POWE
- Red Hat Enterprise Linux 6.2 for POWER

The p260 model 23A and p460 model 43X support the following operating systems:

- AIX V7.1 with the 7100-02 Technology Level with Service Pack 3 or later
- AIX V6.1 with the 6100-08 Technology Level with Service Pack 3 or later

- AIX V5.3 Technology Level Support offering with the Service Extension
- VIOS 2.2.2.3 or later
- IBM i 6.1 with i 6.1.1 machine code, or later; Requires VIOS
- IBM i 7.1 TR6 or later; Requires VIOS
- SUSE Linux Enterprise Server 11 Service Pack (SP) 2 for POWER
- Red Hat Enterprise Linux 6.4 for POWER

Note: Support by some of these operating system versions will be post generally availability. See the IBM ServerProven® website for the latest information about the specific versions and service levels supported and any other prerequisites:

http://www.ibm.com/systems/info/x86servers/serverproven/compat/us/nos/matrix.shtml

Physical specifications

Dimensions and weight of the p24L and p260:

Width: 215 mm (8.5") Height: 51 mm (2.0") Depth: 493 mm (19.4")

Maximum configuration: 7.0 kg (15.4 lb)

Dimensions and weight of the p460:

Width: 437 mm (17.2") Height: 51 mm (2.0") Depth: 493 mm (19.4")

Maximum configuration: 14.0 kg (30.6 lb)

Supported environment

The IBM Flex System p24L, p260 and p460 compute nodes and the IBM Flex System Enterprise Chassis comply with ASHRAE Class A3 specifications.

This is the supported operating environment:

- 5 40 °C (41 104 °F) at 0 914 m (0 3,000 ft)
- 5 28 °C (41 82 °F) at 914 3,050 m (3,000 10,000 ft)
- Relative humidity: 8 85%
- Maximum altitude: 3,050 m (10,000 ft)

Warranty options

The IBM Flex System p24L, p260 and p460 Compute Nodes have a three-year onsite warranty with 9x5 next-business-day terms. IBM offers the warranty service upgrades through IBM ServicePac, discussed in this section. The IBM ServicePac is a series of prepackaged warranty maintenance upgrades and post-warranty maintenance agreements with a well-defined scope of services, including service hours, response time, term of service, and service agreement terms and conditions.

IBM ServicePac offerings are country-specific. That is, each country might have its own service types, service levels, response times, and terms and conditions. Not all covered types of ServicePac might be available in a particular country. For more information about IBM ServicePac offerings available in your country visit the IBM ServicePac Product Selector at https://www-304.ibm.com/sales/gss/download/spst/servicepac.

Table 10 explains warranty service definitions in more detail.

Table 10. Warranty service definitions

Term	Description
IBM onsite repair (IOR)	A service technician will come to the server's location for equipment repair.
24x7x2 hour	A service technician is scheduled to arrive at your customer's location within two hours after remote problem determination is completed. We provide 24-hour service, every day, including IBM holidays.
24x7x4 hour	A service technician is scheduled to arrive at your customer's location within four hours after remote problem determination is completed. We provide 24-hour service, every day, including IBM holidays.
9x5x4 hour	A service technician is scheduled to arrive at your customer's location within four business hours after remote problem determination is completed. We provide service from 8:00 a.m. to 5:00 p.m. in the customer's local time zone, Monday through Friday, excluding IBM holidays. If after 1:00 p.m. it is determined that on-site service is required, the customer can expect the service technician to arrive the morning of the following business day. For noncritical service requests, a service technician will arrive by the end of the following business day.
9x5 next business day	A service technician is scheduled to arrive at your customer's location on the business day after we receive your call, following remote problem determination. We provide service from 8:00 a.m. to 5:00 p.m. in the customer's local time zone, Monday through Friday, excluding IBM holidays.

In general, these are the types of IBM ServicePac warranty and maintenance service upgrades:

- One, two, three, four, or five years of 9x5 or 24x7 service coverage
- Onsite repair from next-business-day to four or two hours
- One or two years of warranty extension

Regulatory compliance

The servers conform to the following standards:

- ASHRAE Class A3
- U.S.: FCC Verified to comply with Part 15 of the FCC Rules Class A
- Canada: ICES-004, issue 3 Class A
- EMEA: EN55022: 2006 + A1:2007 Class A
- EMEA: EN55024: 1998 + A1:2001 + A2:2003
- Australia and New Zealand: CISPR 22, Class A
- U.S.: (UL Mark) UL 60950-1 1st Edition
- CAN: (cUL Mark) CAN/CSA22.2 No.60950-1 1st Edition
- Europe: EN 60950-1:2006+A11:2009
- CB: IEC60950-1, 2nd Edition
- Russia: (GOST Mark) IEC60950-1

Related publications and links

Announcement letters:

- August 6, 2013 p260 model 7895-23A http://ibm.com/common/ssi/cgi-bin/ssialias?infotype=dd&subtype=ca&&htmlfid=897/ENUS113-072
- August 6, 2013 p460 model 7895-43X
 http://ibm.com/common/ssi/cgi-bin/ssialias?infotype=dd&subtype=ca&&htmlfid=897/ENUS113-062
- April 11, 2012 p260
 http://ibm.com/common/ssi/cgi-bin/ssialias?infotype=dd&subtype=ca&&htmlfid=897/ENUS112-016
- April 11, 2012 p460
 http://ibm.com/common/ssi/cgi-bin/ssialias?infotype=dd&subtype=ca&&htmlfid=897/ENUS112-017
- April 11, 2012 PureFlex System http://ibm.com/common/ssi/cgi-bin/ssialias?infotype=dd&subtype=ca&&htmlfid=897/ENUS112-054
- April 24, 2012 p24L
 http://ibm.com/common/ssi/cgi-bin/ssialias?infotype=dd&subtype=ca&&htmlfid=897/ENUS112-022
- August 7, 2012 New memory features http://ibm.com/common/ssi/cgi-bin/ssialias?infotype=dd&subtype=ca&&htmlfid=897/ENUS112-137
- November 13, 2012 p260 with POWER7+ http://ibm.com/common/ssi/cgi-bin/ssialias?infotype=dd&subtype=ca&&htmlfid=897/ENUS112-169

For more information, see the following resources:

- IBM Flex System p260 and p460 Compute Node product pages http://www.ibm.com/systems/flex/compute-nodes/power/bto/p24l http://www.ibm.com/systems/flex/compute-nodes/power/bto/p260-p460
- IBM Flex System Information Center http://publib.boulder.ibm.com/infocenter/flexsys/information/index.jsp
- IBM Flex System p260 and p460 Compute Node Installation and Service Guide http://publib.boulder.ibm.com/infocenter/flexsys/information/topic/com.ibm.acc.7895.doc/printable_doc.html
- IBM Redbooks Product Guides for IBM Flex System servers and options http://www.redbooks.ibm.com/portals/puresystems?Open&page=pgbycat

- IBM Flex System Interoperability Guide http://www.redbooks.ibm.com/fsig
- IBM System Storage® Interoperation Center http://www.ibm.com/systems/support/storage/ssic
- IBM Configurator for e-business (e-config) http://ibm.com/services/econfig/

Notices

This information was developed for products and services offered in the U.S.A.

IBM may not offer the products, services, or features discussed in this document in other countries. Consult your local IBM representative for information on the products and services currently available in your area. Any reference to an IBM product, program, or service is not intended to state or imply that only that IBM product, program, or service may be used. Any functionally equivalent product, program, or service that does not infringe any IBM intellectual property right may be used instead. However, it is the user's responsibility to evaluate and verify the operation of any non-IBM product, program, or service. IBM may have patents or pending patent applications covering subject matter described in this document. The furnishing of this document does not give you any license to these patents. You can send license inquiries, in writing, to:

IBM Director of Licensing, IBM Corporation, North Castle Drive, Armonk, NY 10504-1785 U.S.A.

The following paragraph does not apply to the United Kingdom or any other country where such provisions are inconsistent with local law: INTERNATIONAL BUSINESS MACHINES CORPORATION PROVIDES THIS PUBLICATION "AS IS" WITHOUT WARRANTY OF ANY KIND, EITHER EXPRESS OR IMPLIED, INCLUDING, BUT NOT LIMITED TO, THE IMPLIED WARRANTIES OF NON-INFRINGEMENT, MERCHANTABILITY OR FITNESS FOR A PARTICULAR PURPOSE. Some states do not allow disclaimer of express or implied warranties in certain transactions, therefore, this statement may not apply to you. This information could include technical inaccuracies or typographical errors. Changes are periodically made to the information herein; these changes will be incorporated in new editions of the publication. IBM may make improvements and/or changes in the product(s) and/or the program(s) described in this publication at any time without notice.

Any references in this information to non-IBM Web sites are provided for convenience only and do not in any manner serve as an endorsement of those Web sites. The materials at those Web sites are not part of the materials for this IBM product and use of those Web sites is at your own risk.IBM may use or distribute any of the information you supply in any way it believes appropriate without incurring any obligation to you. Information concerning non-IBM products was obtained from the suppliers of those products, their published announcements or other publicly available sources. IBM has not tested those products and cannot confirm the accuracy of performance, compatibility or any other claims related to non-IBM products. Questions on the capabilities of non-IBM products should be addressed to the suppliers of those products. This information contains examples of data and reports used in daily business operations. To illustrate them as completely as possible, the examples include the names of individuals, companies, brands, and products. All of these names are fictitious and any similarity to the names and addresses used by an actual business enterprise is entirely coincidental.

Any performance data contained herein was determined in a controlled environment. Therefore, the results obtained in other operating environments may vary significantly. Some measurements may have been made on development-level systems and there is no guarantee that these measurements will be the same on generally available systems. Furthermore, some measurement may have been estimated through extrapolation. Actual results may vary. Users of this document should verify the applicable data for their specific environment.

COPYRIGHT LICENSE:

This information contains sample application programs in source language, which illustrate programming techniques on various operating platforms. You may copy, modify, and distribute these sample programs in any form without payment to IBM, for the purposes of developing, using, marketing or distributing application programs conforming to the application programming interface for the operating platform for which the sample programs are written. These examples have not been thoroughly tested under all conditions. IBM, therefore, cannot guarantee or imply reliability, serviceability, or function of these programs.

© Copyright International Business Machines Corporation 2012. All rights reserved.

Note to U.S. Government Users Restricted Rights -- Use, duplication or disclosure restricted by GSA ADP Schedule Contract with IBM Corp.

This document was created or updated on May 29, 2014.

Send us your comments in one of the following ways:

- Use the online Contact us review form found at: ibm.com/redbooks
- Send your comments in an e-mail to: redbook@us.ibm.com
- Mail your comments to:
 IBM Corporation, International Technical Support Organization
 Dept. HYTD Mail Station P099
 2455 South Road
 Poughkeepsie, NY 12601-5400 U.S.A.

This document is available online at http://www.ibm.com/redbooks/abstracts/tips0880.html .

Trademarks

IBM, the IBM logo, and ibm.com are trademarks or registered trademarks of International Business Machines Corporation in the United States, other countries, or both. These and other IBM trademarked terms are marked on their first occurrence in this information with the appropriate symbol (® or ™), indicating US registered or common law trademarks owned by IBM at the time this information was published. Such trademarks may also be registered or common law trademarks in other countries. A current list of IBM trademarks is available on the Web at http://www.ibm.com/legal/copytrade.shtml

The following terms are trademarks of the International Business Machines Corporation in the United States, other countries, or both:

Calibrated Vectored Cooling™
IBM Flex System™
IBM PureFlex™ System
IBM®
Redbooks®
Redbooks (logo)®
ServerProven®
ServicePac®
System Storage®

The following terms are trademarks of other companies:

Intel Xeon, Intel, Intel logo, Intel Inside logo, and Intel Centrino logo are trademarks or registered trademarks of Intel Corporation or its subsidiaries in the United States and other countries.

Microsoft, Windows, and the Windows logo are trademarks of Microsoft Corporation in the United States, other countries, or both.

Java and all Java-based trademarks are trademarks of Sun Microsystems, Inc. in the United States, other countries, or both.

Linux is a trademark of Linus Torvalds in the United States, other countries, or both.

Other company, product, or service names may be trademarks or service marks of others.